

SUPPLEMENTARY MANUAL

for SH-V4-C + SH-U01

REMOVE THE WINDSHIELD.



REMOVE THE BLACK PLASTIC FRONT FAIRING.



UNPLUG THE DASHBOARD CONNECTOR.

(GRAY, 20 POLE CONNECTOR BEHIND THE DASHBOARD.)






SUPPLEMENTARY MANUAL


for SH-V4-C + SH-U01

CUT THE PINK WIRE ABOUT 4CM (1.5") AWAY FROM THE CONNECTOR.




CONNECT THE
SPEEDOHEALER WHITE WIRE TO
THE PINK WIRE END,
WHICH IS AT THE WIRING HARNESS
SIDE.

CONNECT THE SPEEDOHEALER GREEN WIRE TO THE PINK WIRE END, WHICH GOES TO THE DASHBOARD CONNECTOR.



SPLICE THE SPEEDOHEALER RED WIRE TO THE BROWN/WHITE WIRE.

SPLICE THE SPEEDOHEALER BLACK WIRE TO THE BLACK/YELLOW WIRE.







SUPPLEMENTARY MANUAL

for SH-V4-C + SH-U01

RECOMMENDED POSITION FOR SPEEDOHEALER.

SECURE THE UNIT PROPERLY.

